2VRE-5500TF

DATA SHEET

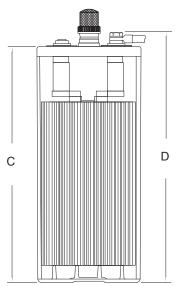


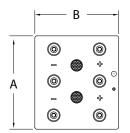
Tubular Flooded OPzS Battery Cell

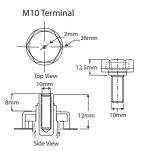
Discover® Tubular Flooded RE Series Batteries provide superior deep cycling performance and reliability for demanding commercial, industrial and residential applications. Discover® Tubular Flooded RE Series Batteries utilize Advanced Tubular Plate Technology to deliver long service life with low maintenance requirements. RE Series Batteries provide reliable energy storage for Stationary Backup and Telecom Networks, Road Surface, and Rail Traffic Signaling Systems, Solar, Wind, and Hybrid Off-grid and Grid-tie renewable energy applications, Discover® Tubular Flooded RE Series batteries provide maximum efficiency per discharaecharge cycle, and proven reliability in remote, high temperature, or unstable power network installations.

Mechanical Drawings









Mechanical Specifications							
Industry Reference	2V Tubular Flooded OPzS						
Length (A)	15.6 in	397 mm					
Width (B)	8.3 in	212 mm					
Height (C)	30.4 in	772 mm					
Total Height (D)	31.4 in	797 mm					
Weight (Wet)	316 lbs	143 kgs					
Weight (Dry)	212 lbs	96 kgs					
Terminal	M10						
Poles	6						
Cell(s)	1						
Container	SAN						

Electrical Specifications					
Reference LVD (110 at 20°C 68°F)	20% DOD	2.05V			
	50% DOD	1.97V			
	80% DOD	1.91V			
Cycle Life	20% DOD	7000 cycles			
	50% DOD	2950 cycles			
	80% DOD	1900 cycles			
RINT		0.195 mΩ			
Short Circuit (20°C 68°F)		10350 A			
Self Discharge (20°C	68°F)	2-3% per month			
Maximum Operating	Temperature	-35°C -31°F-50°C 122°F			
Electrolyte (20°C 68°	F)	1.24 S.G.			

Electrical Specifications										
1.85 VPC at 20°C 68°F			1.75 VPC at 27°C 80°F			1.75 VPC at 20°C 68°F				
240 HR	120 HR	120 HR	100 HR	20 HR	10 HR	8 HR	5 HR	3 HR	1 HR	1 HR
2868 AH	5.54 KWH	2770 AH	2715 AH	2176 AH	1978 AH	1911 AH	1726 AH	1445 AH	1.7 KWH	825 AH

Constant Power Reference in Watts / Cell to 1.92VPC at 20°C 68°F										
240 HR	168 HR	120 HR	100 HR	72 HR	50 HR	48 HR	24 HR	20 HR	12 HR	10 HR
20.7	28.5	38.2	44.7	58.8	79.0	81.7	140.7	161.7	235.9	268.5

Benefits & Features

Unparalleled Performance

Engineered to deliver 80% of rated capacity above 1.91 volts.

Long Cycle Life

Tubular positive plates and proprietary alloy compositions to provide a 50% Depth of Discharge cycle life of up to 2950 cycles @ 20°C | 68°F.

Low Total Cost of Ownership

Low cost per cycle. Lifetime value maximized especially in hybrid systems where using batteries can dramatically reduce generator run times delivering lower maintenance and fuel costs and less CO2 emissions.

Low Maintenance

Low maintenance designs, clear case jars and available watering systems to ease electrolyte level maintenance.

Complete Battery Solution

Complete and ready to install systems, filled and charged with all necessary installation accessories (available Dry Charged).

Safe

Tested and verified for compliance to applicable International Safety Standards. Built-in Ceramic arrestors to guard against ignition risks.

IEC 61427 Compliant

Tested for compliance with the International Electrical Commission requirements for battery performance and life in PV applications.

Certified Quality

Discover Energy Corp. and its facilities and products are certified to multiple standards and compliance:

- 61427: Requirements Photovoltaic Energy Systems
- 60896-11: Requirements Vented Lead-Acid batteries
- DIN 40736-1: Specifications for RE Series Cells
- DIN 40737-3: Specifications for RE Series Blocks
- EN 50272-2: Safety Requirements for
- Stationary batteries ISO 9001, ISO 14001, BS OHSAS 180: Manufacturing and Production facilities
- ETTS Germany







Contact Us

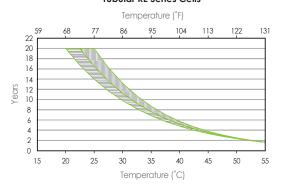


Unit 5-13511 Crestwood Place, Richmond, BC, V6V 2E9, Canada Email: info@discover-energy.com www.discover-energy.com

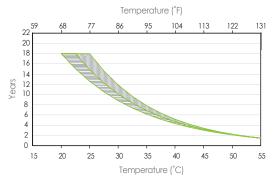


Expected Service Life vs. Operating Temperature

Tubular RE Series Cells

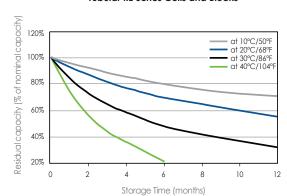


Tubular RE Series Blocks



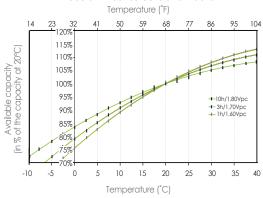
Self-Discharge Characteristics

Tubular RE Series Cells and Blocks



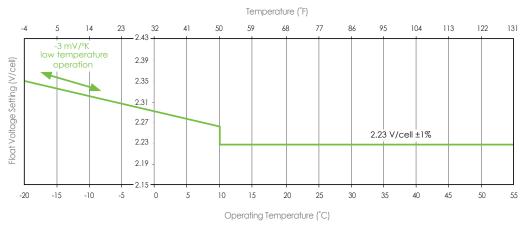
Capacity vs. Temperature

Tubular RE Series Cells and Blocks



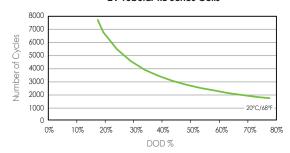
Float Voltage Setting vs. Operating Temperature

Tubular RE Series Cells and Blocks



Number of Cycles vs. DOD

2V Tubular RE Series Cells



6V and 12V Tubular RE Series Blocks

