12VRE-900TF-L

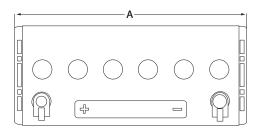
DATA SHEET

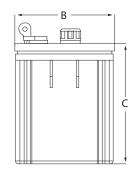


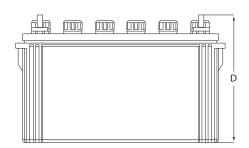
Tubular Flooded SOPzS Battery Block

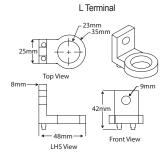
Discover® Tubular Flooded RE Series Batteries provide superior deep cycling performance and reliability for demanding commercial, industrial and residential applications. Discover® Tubular Flooded RE Series Batteries utilize Advanced Tubular Plate Technology to deliver long service life with low maintenance requirements. RE Series Batteries provide reliable energy storage for Stationary Backup and Telecom Networks, Road Surface, and Rail Traffic Signaling Systems, Solar, Wind, and Hybrid Off-grid and Grid-tie RE applications. Discover® Tubular Flooded RE Series batteries provide maximum efficiency per discharge-charge cycle, and proven reliability in remote, high temperature, or unstable power network installations.

Mechanical Drawings









Mechanical Specifications							
Industry Reference	12V Tubular Flooded SOPzS						
Length (A)	16.3 in	413 mm					
Width (B)	7.0 in	177 mm					
Height (C)	8.4 in	213 mm					
Total Height (D)*	10.0 in	253 mm					
Weight (Wet)	58 lbs	26 kgs					
Weight (Dry)	37 lbs	17 kgs					
Terminal	M8 L						
Poles	2						
Cell(s)	6						
Container	Polypropylene						

Electrical Specifications					
	20% DOD	12.3 V			
Reference LVD (I10 at 20°C 68°F)	50% DOD	11.9 V			
	80% DOD	11.5 V			
Cycle Life	20% DOD	3600 cycles			
	50% DOD	2000 cycles			
	80% DOD	1200 cycles			
RINT		5mΩ +/-1.5			
Short Circuit (20°C 68°F)		2150 A			
Self Discharge (20°C 68°F)		4-5% per month			
Maximum Operating Temperature		-35°C -31°F-50°C 122°F			
Electrolyte (20°C 68°	F)	1.23 S.G.			

Electrical Specifications										
1.85 VPC at 20°C 68°F			1.75 VPC at 27°C 80°F			1.75 VPC at 20°C 68°F				
240 HR	120 HR	120 HR	100 HR	20 HR	10 HR	8 HR	5 HR	3 HR	1 HR	1 HR
79 AH	0.91 KWH	76 AH	74 AH	70 AH	60 AH	-	53 AH	45 AH	0.5 KWH	39 AH

Constant Power Reference in Watts / Cell to 1.92VPC at 20°C 68°F										
240 HR	168 HR	120 HR	100 HR	72 HR	50 HR	48 HR	24 HR	20 HR	12 HR	10 HR
-	-	-	-	-	-	-	-	-	-	-

Benefits & Features

Unparalleled Performance

• Engineered to deliver 80% of rated capacity above 11.5 volts.

Long Cycle Life

 Tubular positive plates and proprietary alloy compositions to provide a 50% DoD cycle life of up to 2500 cycles @ 20°C | 68°F.

Low Total Cost of Ownership

 Low cost per cycle. Lifetime value maximized especially in hybrid systems where using batteries can dramatically reduce generator run times delivering lower maintenance and fuel costs and less CO2 emissions.

Low Maintenance

 Low maintenance designs, clear case jars and available watering systems to ease electrolyte level maintenance.

Complete Battery Solution

 Complete and ready to install systems, filled and charged with all necessary installation accessories (available Dry Charged).

Safe

 Tested and verified for compliance to applicable International Safety Standards.
 Built-in Ceramic flame arrestors to guard against ignition risks.

IEC 61427 Compliant

 Tested for compliance with the International Electrical Commission requirements for battery performance and life in PV applications.

Certified Quality

Discover Energy Corp. and its facilities and products are certified to multiple standards and compliance:

- IEC 61427: Requirements for Photovoltaic Energy Systems
- IEC 60896-11: Requirements for vented lead-acid batteries
- DIN 40736-1: Specifications for RE Series Cells
- DIN 40737-3: Specifications for RE Series
- Blocks
 EN 50272-2: Safety Requirements for Stationary batteries
- ISO 9001, ISO 14001, BS OHSAS 180:
- Manufacturing and Production facilities.
- ETTS Germany







Contact Us

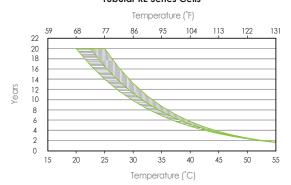


Unit 5-13511 Crestwood Place, Richmond, BC, V6V 2E9, Canada Email: info@discover-energy.com www.discover-energy.com

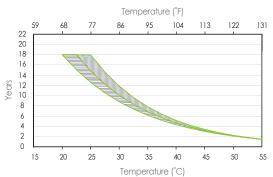


Expected Service Life vs. Operating Temperature

Tubular RE Series Cells

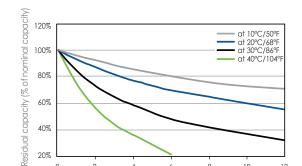


Tubular RE Series Blocks



Self-Discharge Characteristics

Tubular RE Series Cells and Blocks

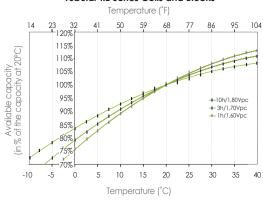


Storage Time (months)

0

Capacity vs. Temperature

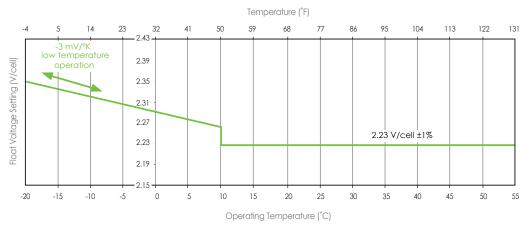
Tubular RE Series Cells and Blocks



Float Voltage Setting vs. Operating Temperature

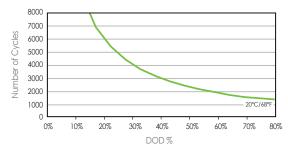
10

Tubular RE Series Cells and Blocks



Number of Cycles vs. DOD

2V Tubular RE Series Cells



6V and 12V Tubular RE Series Blocks

